IN NORTHERN VIRGINIA



Performance-Driven Programs to Move the Region

Presented by:



Monica Backmon, Executive Director Northern Virginia Transportation Authority



Kate Mattice, Executive Director Northern Virginia Transportation Commission







Northern Virginia has Two Key Regional Transportation Agencies



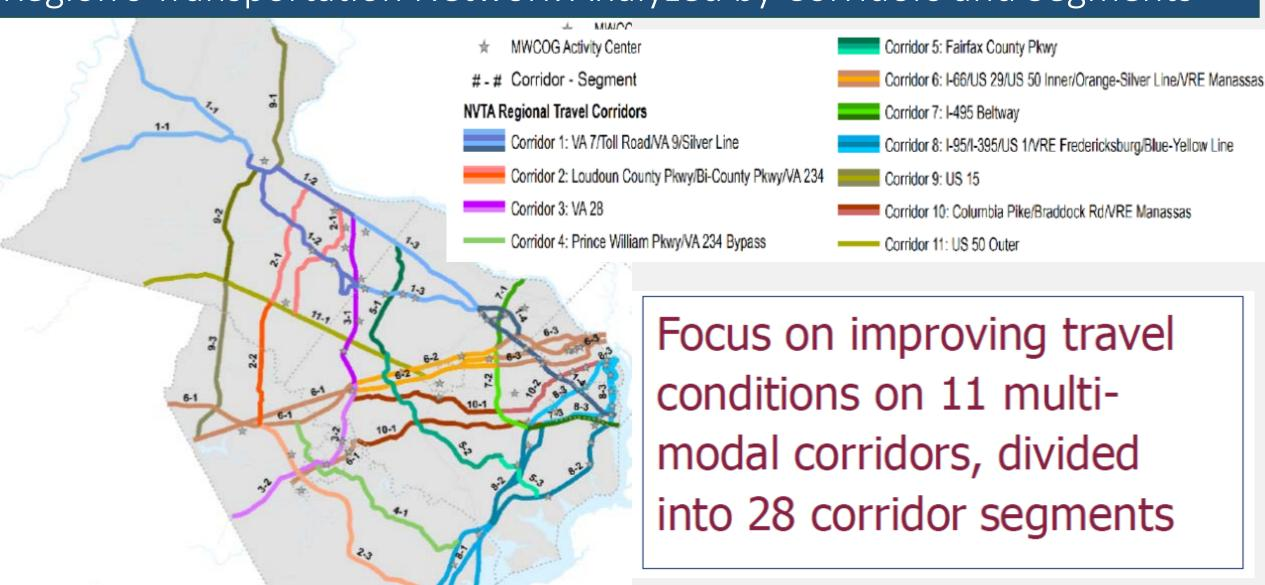
- √ 17 Member Board representing Planning District 8
- ✓ Develop and update the long range, multimodal Transportation Plan for Northern Virginia -> TransAction
- ✓ Prioritize and fund regional transportation projects -> Six Year Program



- ✓ 20 Member Board (all Metro funding jurisdictions + Commonwealth)
- ✓ Manage transit funding for WMATA, VRE and regional bus systems, plus Commuter Choice (I66/I-395/95)
- ✓ Coordinate regional transit policy, analysis, and technology



Region's Transportation Network Analyzed by Corridors and Segments



Source: NVTA TransAction



Projected 2040 Commute Patterns ď Source: MWCOG 2040 Travel Forecasts, Round 9.0 Land Use

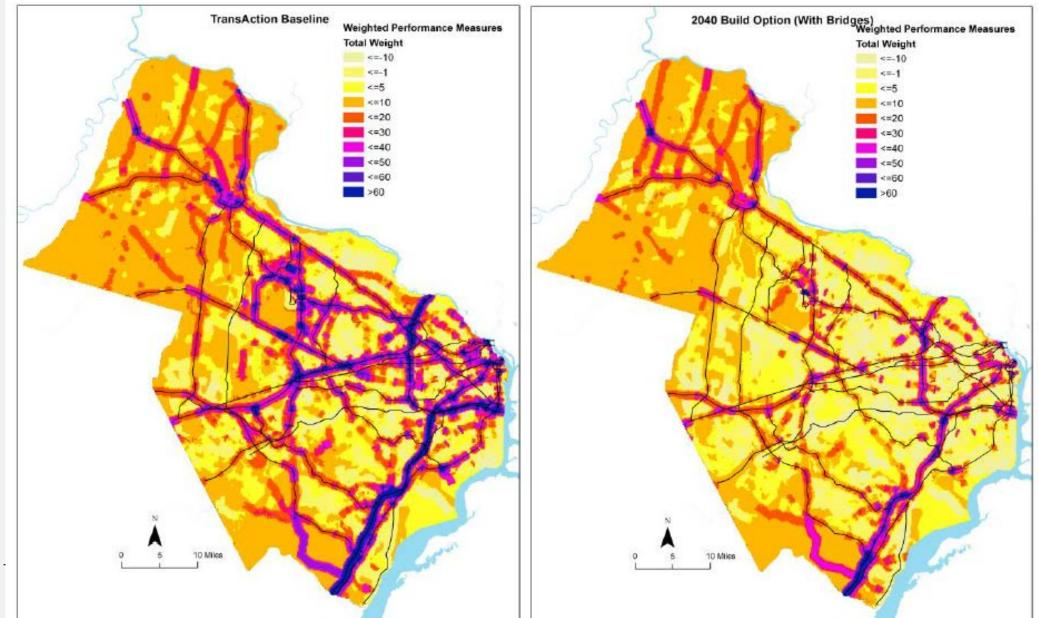
Commute patterns will continue to change.

- The origins and destinations graph shows commuting patterns and volume by 2040.
- The patterns and volume define the need for multimodal investments in the region.

By 2040, Northern Virginia will experience:

- ✓ 24% increase in Population
- ✓ 37% increase in Employment
- ✓ 2x increase in Transit Crowding
- ✓ 3x increase in Person Hours of Delay

And congestion in the region will continue to increase.







Trucks carry

75% of the freight tonnage within Virginia



Transportation is the lifeline of Northern Virginia

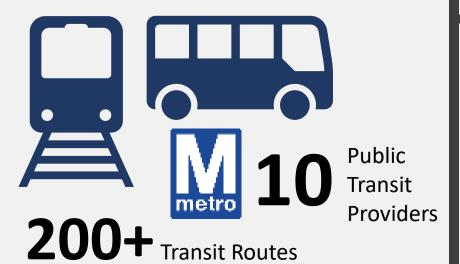


400+ Miles

paved and unpaved trails, bike lanes, and bikeways

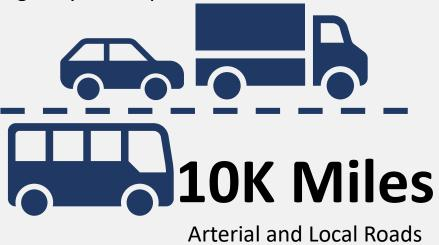
81.5 Million

Transit Trips



100 Miles

Highway and Express Lanes



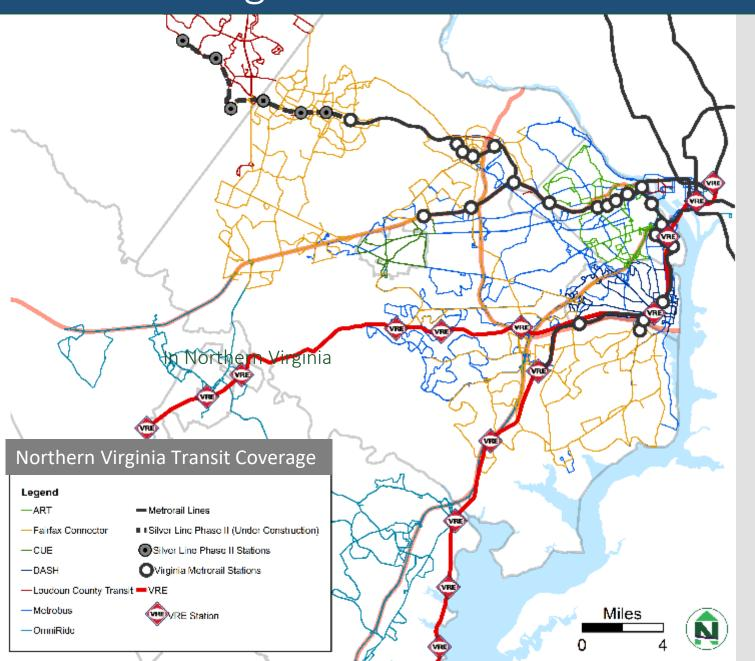
DCA / IAD each serve

20+ Million

passengers annually.



Transit is Integrated In NoVa Localities



65%
households are within ¼ mile of transit

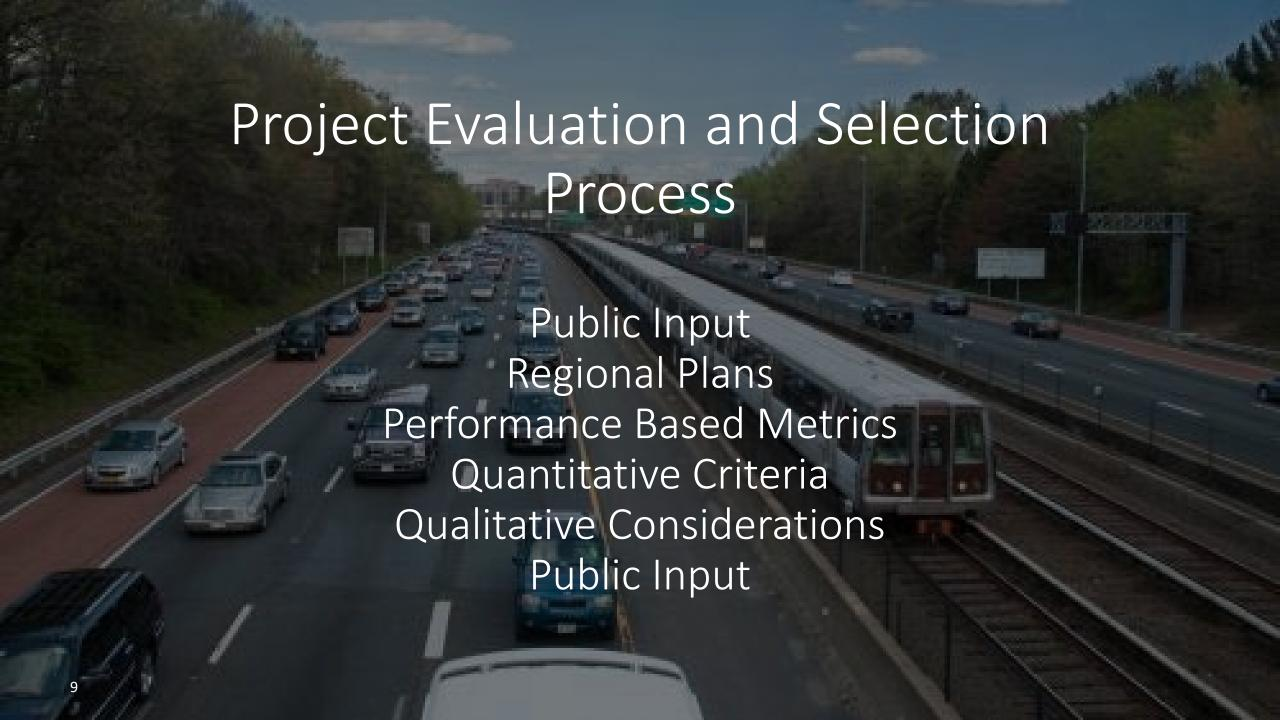
arlington transit

846K

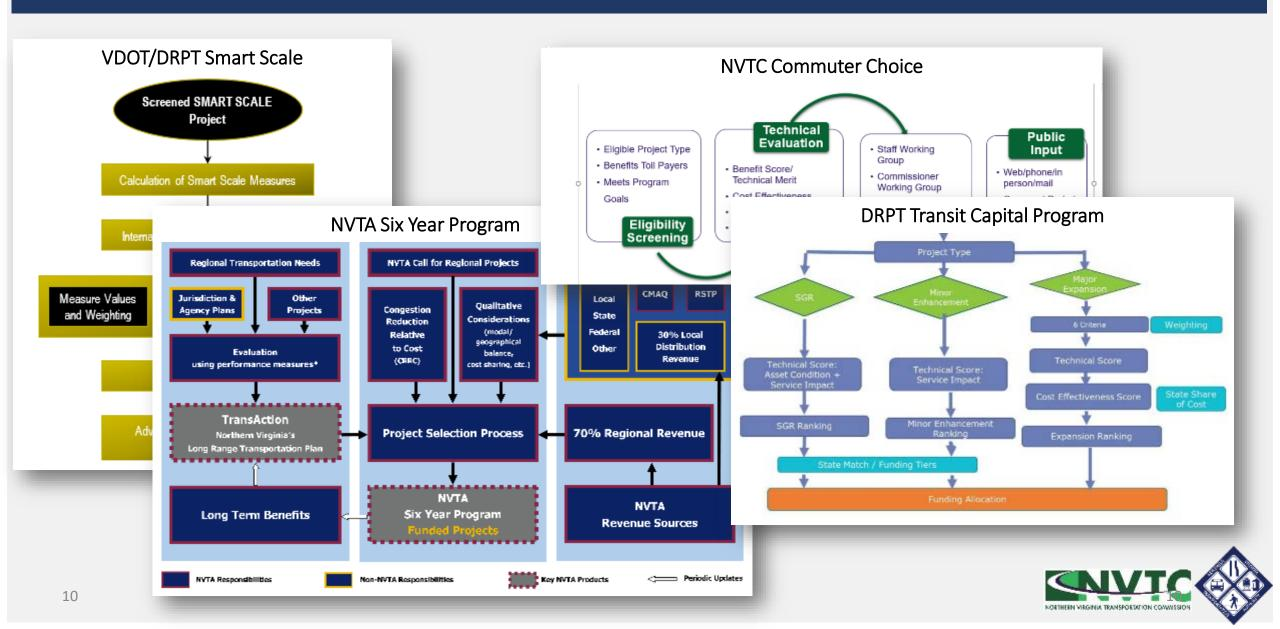
jobs are within a ¼ mile of transit

Evaluating the Needs of the Region

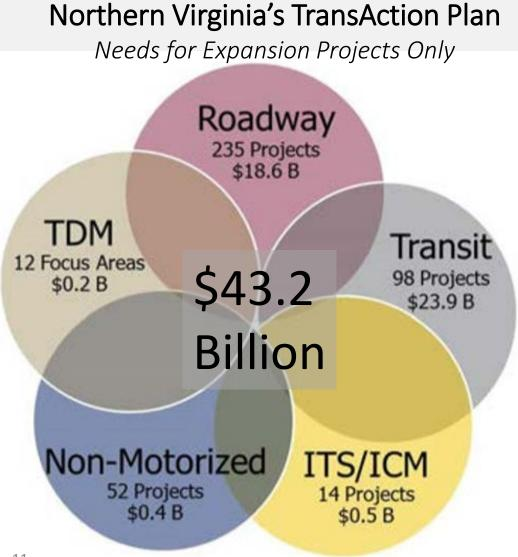




Detailed Process-Performance Metrics, Analysis of Data, Public Input



Transportation needs continue to outpace available funding.



Which doesn't even include:

Maintenance and Repairs

- Roadway Maintenance
- Transit Vehicle Maintenance
- Station Improvements

State of Good Repair

- Roadway
- Vehicle Replacement
- Technology Upgrades

Ongoing Operations

- Police Enforcement/Safety/Roadside Support/Snow Removal
- Transit Services
- TDM (i.e., traveler Information, carpool/vanpool incentives)



Leveraging funding opportunities is key to keeping Northern Virginia moving







The Northern Virginia
Transportation
Authority funds
regional, multimodal
transportation
projects that reduce
congestion.



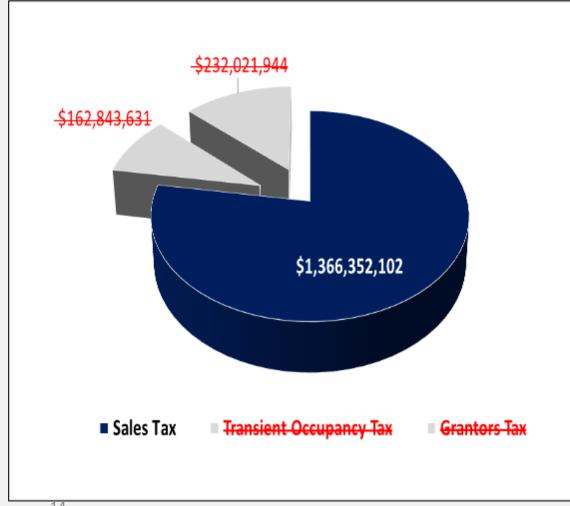
- 4 Funding Programs
- 94 Regional Multimodal Transportation Projects
 - totaling \$2 Billion
- FY2018-2023 Six Year Program: 44 projects
 - totaling \$1.3 Billion
 - \$2.5 Billion requested
- FY2020-2025 Six Year Program
 - ESTIMATED \$400 Million available for FY2024-2025
 - Project Applications Received: 46 projects
 - \$1.7 Billion in requests
 - Anticipated NVTA action June 2020



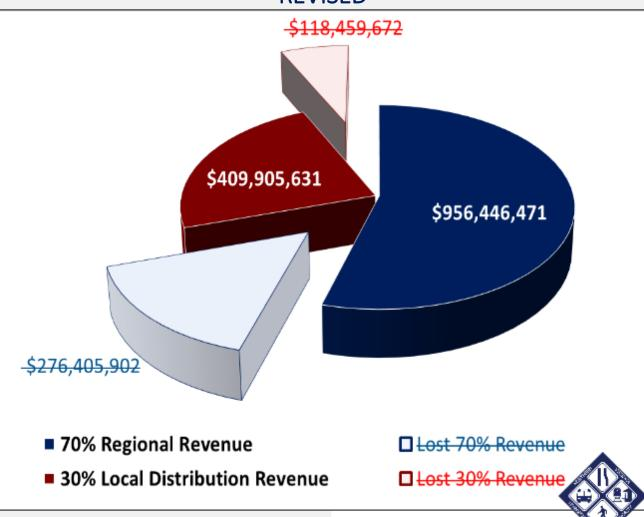
Diversion of Revenues



FY2019-2023 Estimated Revenue Breakdown by Tax Type: REVISED



FY2019-2023 Estimated Revenue Allocation REVISED



NVTA Funding Restoration



SB 1716 (2019) and HB 2718 (2019)

- Legislation to dedicate funding to Interstate 81 (I-81) improvements resulted in new revenue for NVTA.
 - Dedicated funding: as much as \$20 million annually for NVTA
 - FY20 \$9.3M
 - FY21 \$13.7M
 - FY22 \$20M
 - \$20M Down payment on Authority restoration
- *Restoration of Long-Term Funding to the Authority



Regional Revenues Making A Difference Economic Impact Analysis of HB 2313



Economic Impacts of

in Regional Funding through the

This study was completed by Richmond, VA-based Chmura Economics & Analytics.

The study period analyzed is FY2014-FY2024.

¹ NVTA FY2014-FY2024 Actual and Estimated Revenues





Key Takeaways

Creating Jobs



Of **26,000**

jobs created through NVTA project funding,

are staying in NoVa, adding to the tax base and ensuring the future growth and vitality of the region.

Saving Travel Time



NVTA's projects are expected to save Virginia citizens

million hours of travel time, or

billion dollars in monetary savings, giving the taxpayers more than

return on the taxes they entrust to NVTA.

Triggering Momentum



NVTA's funding of

billion in 95 multimodal regional

projects has triggered another



billion in additional investments.

billion in critical transportation projects to NoVa

The taxes paid by Northern Virginians to NVTA, benefit the entire Commonwealth through increased economic activity.

Regional Revenues Making a Difference 2019 Groundbreakings/Ribbon Cuttings



4 Groundbreakings:

- OmniRide W. Maintenance and Bus Storage Facility (PRTC)
- Rt. 7 Widening (Fairfax Co.)
- W. Falls Church Multimodal Transportation Project (City of Falls Church)
- Rt. 7/Battlefield Pkwy Interchange (Town of Leesburg)

3 Ribbon Cuttings and/or Completions:

- Northfax Intersection Improvements (City of Fairfax)
- Rt. 28 Improvements (Prince William Co.)
- Slaters Lane Rail Crossover (VRE)









The Northern Virginia **Transportation** Commission administers regional, state, and federal funding for transit capital and operations.

State (DRPT) and regional (gas tax) funds for local WMATA obligations

\$300M/yr in regional transit funding

State (DRPT) and regional funding for VRE (C-ROC)

Federal, state and regional funding for local bus systems

Toll Revenues for Commuter Choice program (I-66 ITB+ I-395/I-95)



NVTC Articulates Priorities to WMATA



- ✓ Demonstrate accountability to Virginia's investment
- ✓ Control operating costs (<3% annual growth)
- ✓ Increase system ridership/revenue
 - 1. Maximize use of 8-car trains
 - 2. Improve weekend rail service
 - 3. Develop parking pass products
 - 4. Optimize parking facilities
 - 5. Expand fare products



NVTC Fosters an Integrated Approach to our Transit Network

NVTC actively coordinates Northern Virginia's bus and rail agencies on a range of operational and planning issues

6

90

Bus Systems

Miles of Commuter Rail

25

200+

Virginia Metrorail
Stations

Local and Express Bus
Routes















Regional Transit Coordination

Mobile ticketing / fare box technologies

Bus service optimization

Envision Route 7 BRT

Transit performance measures

Metro station shutdown response



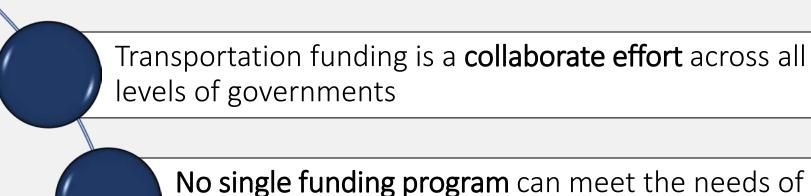
NVTC's Commuter Choice Program Reinvests Toll Revenues

Invested \$60M (46 projects) on 166 & 1395/95 Express Lanes

- ✓ Taking 9,000 cars off the road each day
- ✓ Connecting 30 activity centers across Northern Virginia and the District of Columbia
- ✓ To date, removed 1+ million annual hours of delay from commuters
 - 12 new express bus routes (9 new routes on I-66 and 3 new routes on I-395/95)
 - Added service to 12 existing routes (7 new routes on I-66 and 5 new routes on I-395/95)
 - Helped construct Stone Ridge Park and Ride lot
 - Set up Capital Bikeshare programs near existing transit hubs
 - Funded bus amenities, including significant ADAcompliant upgrades



Key Takeaways



No single funding program can meet the needs of a growing Northern Virginia

Projects are funded based on performance metrics

Construction costs are unpredictable

With reduced revenues but increasing transportation needs, we will always need your help



Questions? PLEASE CONTACT US!



Monica Backmon, Executive Director Northern Virginia Transportation Authority www.thenovaauthority.org | 703.642.4652



Kate Mattice, Executive Director
Northern Virginia Transportation Commission
www.novatransit.org | 703.524.3322





